
# TopBrewer



SCANOMAT.COM

## The Premium Coffee Experience

Sustainable. Touchless. Design-led.

TopBrewer combines a hyper-personalised, humancentric and meaningful experience with great coffee and the latest in connected & touchless technology.

Give your guests, employees and clients a premium, personalised and unique coffee experience they won't forget.

TopBrewer's digitally driven, futureproof design makes it a smart and environmentally conscious choice. We source our coffee beans with ethical and sustainable awareness.





# **TopBrewer Specifying Guide**

### It only takes 5 simple steps to specify your TopBrewer solution.

TopBrewer delivers coffee, hot chocolate, and sparkling water—all from a single installation.

Start by selecting the TopBrewer model that fits your daily user needs and coffee preferences.

Explore all available finishes for your TopBrewer on page 14.



### Choose your TopBrewer model



**TopBrewer Pro** Up to 200 users a day Dual grinder – 2 types of coffee Steaming hot water for tea



### Choose single/double milk



SmartFridge with single or double milk container

3

### **Optional Extra**



**Chocolate Module** 



Filtered Still/Sparkling Water Module



Get help configure your Scanomat solution with the product selector scanomat.com/product-selector



**TopBrewer Compact** Up to 50 users a day Single grinder – 1 type of coffee Hot water for tea



TopBrewer can be customised with 7 different faucet and grill finishes

### 5


### Choose your iPad holder



In counter holder




Deluxe iPad holder



Create extraordinary break and coffee points with the TopBrewer under-counter installation . TopBrewer offers coffee, hot chocolate, and sparkling water in one installation.





# **TopBrewer Pro** Configurations



### **TopBrewer Pro Config TP1**

Full menu of speciality coffee, fresh milk, steaming hot water, chocolate and still or sparkling water. Dual-coffee and Dual-milk options.

Min. space required (WxDxH)

100 x 60 x 70 cm



### **TopBrewer Pro Config TP3**

Full menu of speciality coffee, fresh milk, steaming hot water and chocolate. Dual-coffee and Dual-milk options.

Min. space required (WxDxH)

60 x 60 x 70 cm



### **TopBrewer Pro Config TP4**

Full menu of speciality coffee, fresh milk, and steaming hot water. Dual-coffee and Dual-milk options.

Min. space required (WxDxH)

60 x 60 x 70 cm

# Dual Milk. Water. Chocolate. Dual Coffee. Up to 200 daily users.





See all Scanomat product configurations on scanomat.com/professionals

### TopBrewer Pro Config TP2

Full menu of speciality coffee, fresh milk, steaming hot water and still or sparkling water. Dual-coffee and Dual-milk options.

Min. space required (WxDxH)

100 x 60 x 70 cm

### TopBrewer Pro Config TP3+TW

Full menu of speciality coffee, fresh milk, steaming hot water, chocolate and still or sparkling water with TopWater. Dual-coffee and Dual-milk options.

Min. space required (WxDxH)

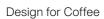
100 x 60 x 70 cm


### TopBrewer Pro Config TP4+TW

Full menu of speciality coffee, fresh milk, steaming hot watere and still or sparkling water with TopWater. Dual-coffee and Dual-milk options.

### Min. space required (WxDxH)

100 x 60 x 70 cm







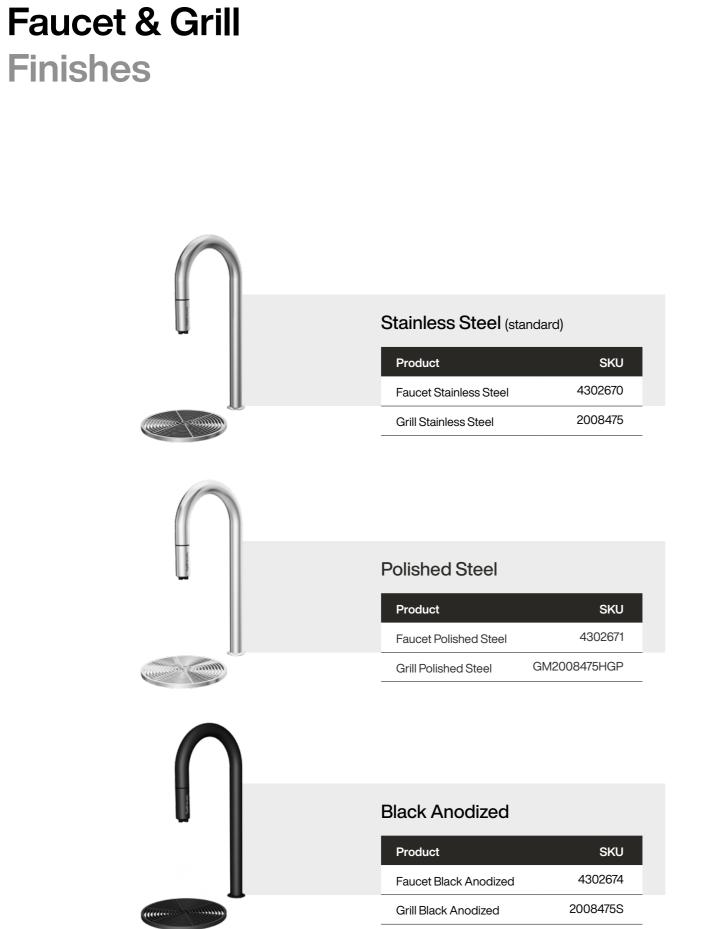




TopBrewer facilitates everything from the social coffee break to your personalised favourite coffee ordered from your phone.









Match Your Style. Iconic Swan Neck.

Polished Brass	
Product	SKU
Faucet Polished Brass	4302672
Grill Polished Brass	2008475M

### Dura Brass

Product	SKU
Faucet Dura Brass	4303148
Grill Dura Brass	2008475DB

Vitruvius Brass	
Product	SKU
Faucet Vitruvius Brass	4302840
Grill Vitruvius Brass	2008475RVB

24K Gold Plated	
Product	SKU
Faucet Gold Plated	4302675
Grill Gold Plated	2008475BG

# Cabinets All-in-One

Enjoy freedom with our modular and oval cabinets, which can all be customised. Be creative with features like colours, metal types, wheels, or the number of modules. You can easily place the drink solution anywhere you want.





### **Cube Cabinet**

Dimensions (WxDxH)	73x73x94 cm
Wenge	4000001
Wimborne White	4000001wh





### **Radius Cabinet**

Dimensions (WxDxH)	133x45x90 cm
Wenge	4000000
Wimborne White	4000000wh

Streamlined to fit around your space and brand. Your TopBrewer can be customised to match your style.

Personalise the colour of your faucet, grill, and iPad holder. Emboss your logo on the faucet for a unique, personalised installation.





# iPad **Dock & Holders**

# Ressources **Pre-Installation**





### Get the Pre-installation Guides on scanomat.com/preinstallation

### iPad Dock

Holder for Apple iPad for mount on desk or wall. 5 pin metal lock with key. Available for different iPad sizes.

Product	SKU
Black - iPad 10.2" (standard)	4302378
Aluminium - iPad Air 10.9"	GM13126
Black Anodized- iPad Air 10.9"	GM13126B





### **Deluxe iPad Holder**


Holder for Apple iPad for mount on desk or wall. 5 pin metal lock with key. Available for different iPad sizes. Custom colours possible.

Product	SKU
Silver - iPad 10.2"	4302804
Black - iPad 10.2"	4302804S

needed to prepare for the installation of Scanomat's TopBrewer.

Find the space requirements, measurements and cutouts for the cabinets or custom design. The electric and plumbing requirements must be ready before the Scanomat technician can install the TopBrewer on-site.

Any questions about the installation requirements please get in touch with our team.



# scanomat

SCANOMAT.COM